




Stand-alone Gas Sensor SG800



The **SG800** is born from the elegance and prestige that has always distinguished **BEINAT S.r.I.** and from the home fitness concept.

The probe is a Catalytic gas detection unit with **IP66** protection that, together with one of BEINAT's industrial type Control Units or stand-alone, detects the presence of **esplosive gas** such as Methane, LPG, Hydrogen, Freon, Chlorine, Idrogen Sulphide, and other type of gas.

The probe has two danger levels:

1<sup>st</sup> LEVEL, pre-alarm. This was set at see Table on page 2 2<sup>nd</sup> LEVEL, main alarm. This was set at see Table on page 2

The probe is managed by a microprocessor which not only supplies an alarm signal to the control unit connected to it, but also allows execution of a self-diagnosis and therefore an AUTOMATIC CALIBRATION, in order to always have the maximum detection accuracy.

The self-calibration means the probe adapts in harsh and variable temperature environments, avoiding false alarms due to anomalous events.

The probe has a  $0 \div 20$  % LEL linear output conforming to the  $4 \div 20$  mA standard, for which can be connected with one of BEINAT's industrial control units.

The important innovation of this probe is:

The possibility to substitute the sensor at the end of the operating cycle or fault by the technician without having to send to **BEINAT Srl**.

# Instrument of testing TS1008

To facilitate the reading of the functional parameters of the probe as well as the control of annual operating, the **BEINAT S.r.l.** has built a new portable tester **TS1008**. The tester allows to read all the data in the memory of the probes eand by serial transmission, it prints the ticket that confirms the testing data, **certifying your own work**.





#### Important:

Assembly / maintenance of the appliance must be carried out by qualified personnel and in accordance with applicable laws and regulations.

The manufacturer assumes no responsibility for the use of products that have to comply with particular environmental and / or installation standards.



#### I mportant note

Before connecting the equipment, it is recommended that you read the instruction manual carefully and keep it for future reference. It is also recommended to perform the electrical connections correctly as per enclosed drawings, observing the instructions and the Standards.

N.B. Refer to the documentation in all cases where the symbol is on the side



# Precautions

**CHECK** the integrity of the unit after having removed it from the box.

Check that the data written on the box correspond to the type of gas used. When doing the electrical connections, follow the drawing closely.

Any use of the detector for purposes other than the intended one is considered improper, and as a result of which **BEINAT S.r.I.** therefore disclaims any responsibility for possible damages caused to people, animals or objects.

TERMS and EXPECTATIONS: The installation of the SG800 Probe, its ordinary and extraordinary maintenance, every six months, and its out of service removal at the end of the functional life guaranteed by the manufacturer, must be carried out by authorized or specialized personnel.

Do not allow it to become wet.

The control unit can be seriously damaged as it is not waterproof either when immersed in water or exposed to high levels of humidity.

Do not drop it.

Heavy knocks or falls during transportation or installation can damage the appliance. Avoid abrupt temperature fluctuations.

Sudden temperature variations can cause condensation and the control unit could work poorly. Cleaning

Never clean the device with chemical products. If necessary, wash with a moist cloth.

# Technical Specifications

Power Supply Power demand	
Main Alarm Relay Contact Range	
Pre-Alarm and Fault Relay Contact Range	
Sensor	
Sensitive element working range	
Analog output signal	4÷20 mA standard tolerance
Selection of the operating Range	
Detector accuracy	
Long term shift in clean air	< 3% of LEL
Auto zero procedure	Included in the software algorithms
Response Time	
Warm-up time	
Functioning humidity	
Functioning temperature	
Control units usable BX444-Mc, BX449F, GS100M,	
Max. distance between probe and unit	
Cable diameter for connecting probe	
Connection: The cable of connection of the probe mus	t not be installed together with the power cables.
Otherwise, make sure to use a shielded cable	
Probe's body material	
External degree of protection	
Size	

Technical Features SG800				
Code	Type of Gas	Sensor	Working range	Temperature
SG800met	Methane	Catalytic	LEL 0-100%	-10+50°C
SG800gpl	LPG	Catalytic	LEL 0-100%	-10+50°C
SG800idr	Hydrogen	Catalytic	LEL 0-100%	-10+50°C
SG800amX	Ammonia explosive	Catalytic	LEL 0-100%	-10+50°C
SG800amT	Ammonia toxic	Elect. Cell	ppm 0 - 50	-30+50°C
SG800ace	Acetylen	Catalytic	LEL 0-100%	-10+50°C
SG800vbe	Gasoline	Catalytic	LEL 0-100%	-10+50°C
SG800alc	Alcohol	Catalytic	LEL 0-100%	-10+50°C
SG800ara	Whitespirit	Catalytic	LEL 0-100%	-10+50°C
SG800eth	Ethanol	Catalytic	LEL 0-100%	-10+50°C
SG800act	Acetone	Catalytic	LEL 0-100%	-10+50°C
SG800hex	Hexane	Catalytic	LEL 0-100%	-10+50°C
SG800eta	Ethyl Acetate	Catalytic	LEL 0-100%	-10+50°C
SG800clo	Chlorine	Catalytic	ppm 0 - 10	-20+50°C
SG800idso2	Hydrogen Sulphide	Elect. Cell	ppm 0 - 15	-20+50°C
SG800fre1	Freon R134A	Semiconductor	ppm 0-5000	-20+60°C
SG800fre2	Freon R404A	Semiconductor	ppm 0-5000	-20+60°C
SG800fre3	Freon R407C	Semiconductor	ppm 0-5000	-20+60°C
SG800fre4	Freon R410A	Semiconductor	ppm 0-5000	-20+60°C

#### WARNING!

The sensor **CATALYTIC** has a duration that can vary from about 5 to 6 years in clean air. The working temperature of the probe varies from  $-10^{\circ}$ C to + 50°C. Each immediate puff of gas that exceeds 100% of L.E.L. takes away months of life from the sensor.

- It must do the test of the detector simulating the gas detection using a pre-calibrated gas spray.
- N.B. The operating test and eventual calibrazine must be performed at least 1 time a year by qualified technician.



# Compatible control units

CONTROLUNITS	MOUNTING	PROBES Max.	DEGREE	PRE	ALARMS	POSITIVE	OPERATING
			protec.	alarms		safety	range
GS100M unit 1 zone	Wall/cabinet	1	I P 4 4	2	1	YES	NO
GS300M unit 1 zone	Wall/cabinet	3	I P 4 4	2	1	YES	NO
BX444-MC unit 1 zone	Wall/cabinet	4	I P 4 4	2	1	YES	NO
BX150 unit 1 zone	Panel	1	IP42	1	1	YES	NO
BX180 unit 1 zone	Omega bar DIN	J 1	IP20	1	1	YES	NO
BX280 unit 1 zone	Omega bar DIN	1 2	IP20	1	1	YES	NO
BX449F unit 1 zone	Omega bar DIN	4	IP20	1	1	YES	NO
BX308 unit 1 zone	Omega bar DIN	8	IP20	1	1	YES	YES
BX308/Box unit 1 zone	Wall	8	IP65	1	1	YES	YES
BX316 unit 2 zones	Barra Omega	16	IP20	1	2	YES	YES
BX316/Box unit 2 zones	Wall	16	IP65	1	2	YES	YES
TAKITJ8 * Data Collector	Wall	8	IP65	-	-	-	-

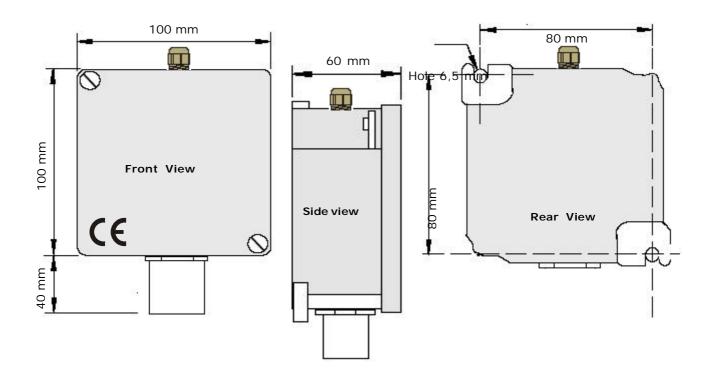
# MAINTENANCE

The user periodically (every 6 months) must perform a check of the operation of the control unit by spraying a suitable test gas at the base of the probes connected until the alarm condition is reached.

- At least once a year make a more accurate check by a specialist technician.
- Disabling the detector must be carried out by qualified personnel.



٦



The installation of the detector is not exempt from ...... The compliance with all regulations concerning the characteristics, installation and use of gas appliances. The ventilation of the spaces and the elimination of combustion products are described in the UNI norms according to ART. 3 LAW 1083 / 71 and relevant legal provisions.

# Positioning of the Probe


The positioning of the probe is a factor of crucial importance for the correct functioning of gas detection. In order to obtain the maximum results from an appliance and minimize the probabilities of false alarms, we recommend to follow this diagram and to keep in mind the following general rules. The remote probe must be located at different heights, according to the type of gas. These heights are:

- 30 cm from the lowest point of the floor in order to detect *heaavy gases* : LPG, gasoline, Alcohol, White spirit, Ethanol, Acetone, Chlorine
- 30 cm from the highest point of the ceiling in order to detect *light gases*: Methane, Ammonia, Acetylen,

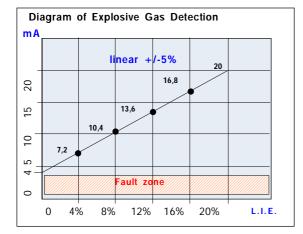
- 30 cm from the highest point of the ceiling in order to detect *light gases*: Methane, Ammonia, Acetylen, Hydrogen

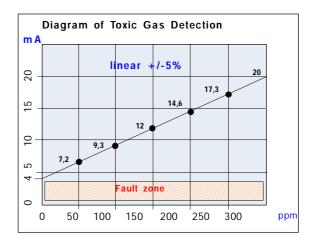
- The probe should not be placed near the appliances to be controlled (boilers, burners, industrial kitchens, etc.) but on the opposite wall.

- The probe should not be affected by smoke, vapour, etc. as they could distort their measurement. It must be placed away from sources of heat, suction fans, ventilation fans.




# **Detection Diagrams Data**

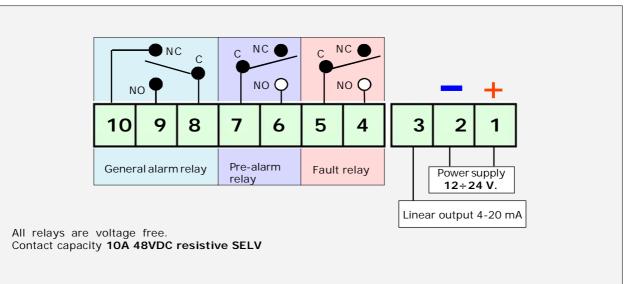




## WARNING

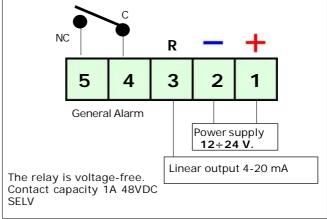
Before connecting to the mains power, ensure the voltage is correct. Carefully follow the instructions and the connections according to Regulations in force, keeping in mind that the signal cables should be laid separate from the power cables.





# Description and connecting probe SG800/Freon





#### Troubleshooting before calling a technician

#### Attention!!

The regulations described in this paragraph must performed be authorized and specialized technician are suceptibile to compromise the safety of the survey. If the device does not start up.

Check that the 12/24 Vdc power is present, and that positive and negative polarity has not been inverted.

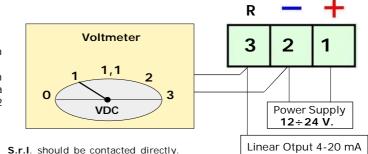
If the Fault LED lights up.

If the fault signal reaches the control unit connected to the probe. **Check** that the cables are connected according to the drawing, and that the wire isolation sheath has not been pinched. **Check** the voltage at the terminals 1-2. It must be higher than 11Vdc and lesser than 25Vdc. **Check** the voltage at the terminals 2-3. It must be from a minimum of 0.8 Vdc to a maximum of 1.1 Vdc

#### WARNING.

These measurement should be performed in clean air.

Moreover, this test must be performed only with the probe connected to a control unit, or with a 220 Ohm resistance installed between terminal 2 and terminal 3.



If other problems arise, the Distributor of BEINAT S.r.I. should be contacted directly. Page 6

### Before performing this operation disconnect the power to the probe, **Only explosive Gas**





Probe with sensor

to be raplaced



Probe with sensor

removed



Sensor



Probe with sensor remounted

#### Test after replacing the sensor.

Reconnect the power, the probe starts blinking to the waiting time (Warm-up). After waiting you can proceed to test the functioning inputting the sample gas. WARNING !! From this moment on for all the duration of 24 hours of self-calibration, the probe must stay in clean air without loss of GAS.

The probe continues to blink at a low frequency again for 24 hours to make sure that the probe do the auto calibration.

# **Gas Input Test**

0	TEST SG800			
	Ammonia	At 20% del L.I.E. ±2%		
	Acetylen	At 20% del L.I.E. ±2%		
	Gasoline	At 20% del L.I.E. ±2%		
$\nabla$	Alcohol	At 20% del L.I.E. ±2%		
U	White spirit	At 20% del L.I.E. ±2%		
_ ¥	Methanol	At 20% del L.I.E. ±2%		
Je-	Acetone	At 20% del L.I.E. ±2%		
$\langle \rangle$	Chlorine	At 20% del L.I.E. ±2%		
( )	Hydrogen	At 20% del L.I.E. ±2%		
	Xylene	At 20% del L.I.E. ±2%		
	FREON	At 300ppm ±2%		
Gas	OXYGEN	At 18.0% ±2%		

The installation of the SG800 probe, its ordinary and extraordinary maintenance, and its out of service removal at the end of the functional life guaranteed by the manufacturer, must be carried out by authorized or specialized personnel.

The general test should be performed by issuing gas from a precalibrated aerosol within the percentages illustrated on the side. Important: This test must be carried out at least once a year.

#### WARNING! Actions to be taken in case of alarm

1) Put out all free flames.

2) Close the main gas tap or the LPG cylinder tap.

- 3) Do not turn any lights on or off; do not turn on any electrical device or appliance.
- 4) Open windows and doors in order to increase ventilation.
- If the alarm stops, its cause must be found and the relevant consequent measures taken.
- If the alarm continues and the cause of gas presence cannot be found or removed, abandon the building and call the emergency services when outside (fire department, distributors, etc.)

IMPORTANT: The operation test should not be carried out with the gas tap as this does not guarantee a sufficient concentration to activate the general alarm.

#### Warning !!

Gas

If you have the following symptoms: vomiting, sleepiness, or else, go to the closest first aid station and inform the operators that you could have been poisoned by Carbon Monoxide.



INSURANCE. This device is insured by the SOCIETÀ REALE MUTUA for the PRODUCT'S GENERAL LIABILITY up to a maximum of 1,500,000.00 EURO against damages caused by the device in case of failures in functioning.

WARRANTY. The warranty term is 3 years from manufacturing date, in agreement with the following conditions. The components acknowledged as faulty will be replaced free of charge, excluding the replacement of plastic or aluminium cases, bags, packing, batteries and technical reports. The device must arrive free of shipment charges to BEINAT S.r.I.

Defects caused by unauthorized personnel tampering, incorrect installation and negligence resulting from phenomena outside normal functioning shall be excluded from the warranty. **BEINAT S.r.I.** is not liable for possible damage, direct or indirect, to people, animals, or things; from product

faults and from its enforced suspension of use.





**DISPOSAL OF OLD ELECTRICAL & ELECTRONIC EQUIPMENT.** 

DI SPOSAL OF OLD ELECTRICAL & ELECTRONIC EQUIPMENT. This symbol on the product or its packaging to indicates that this product shall not be treated as household waste. Instead, it shall be handed over to the applicable collection point for the recycling of electrical and electronic equipment, such as for example: - sales points, in case you buy a new and similar product - local collection points (waste collection center, local recycling center, etc...) By ensuring this product is disposed of correctly, you will help prevent potential negative consequence for the environment and human health, which could otherwise be caused by inappropriate waste handing of this product. The recycling of materials will help to conserve natural resources. For more detailed information about recycling of this product, please contact your local city office, your household waste disposal service or the shop where you purchased the product. the product. Attention: In some countries of the European Union, the product is not included in the field of application of the National Law that applies the European Directive 2002/96/EC and therefore these countries have no obligation to carry out a separate collection at the rend of life" of the product.



#### SG800 Sensor

Lo styling è della b & b design

Stamp and signature of the dealer Date of purchase: ..... Serial number: . . . . . . . . . . . . . . . La Beinat S.r.I. following the purpose of improving its products, reserves the right to change the technical, aesthetic and functional characteristics at any time and without giving any notice.

# BEINAT S.r.I.

Via Fatebenefratelli 122/C 10077, S. Maurizio C/se (TO) - ITALY Tel. 011.921.04.84 - Fax 011.921.14.77 http:// www.beinat.com

Business - info@beinat.com Help Desk - laboratorio@beinat.com